

PRIVACY FILTERS MAGNETICS

MOBILIS® privacy filters use a microshutter technology which allows only the person in front of the screen to view the displayed data.

This essential protection allows you to work in total security whether in public spaces, trains, planes...or even at the office!



MAGNETIC PRIVACY FILTER

FOR LAPTOP SCREEN

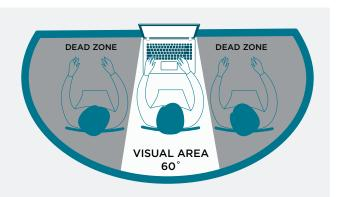


Effectively protects your onscreen data from prying eyes : only the person in front of the screen can view the displayed data (side protection)

Repositionable: the filter can be positioned on the screen and removed easily (storage pouch provided).

Antireflective coating

Blue light filter









PRIVACY FILTERS MAGNETICS

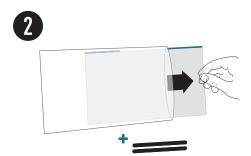
MAGNETIC PRIVACY FILTER FOR LAPTOP SCREEN

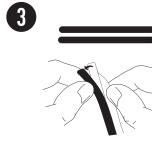
REFERENCES

Ref	Product	EAN code	SPCB	PCB	
016426	Magnetic Privacy Filter 13.3" (16:09) Dim : 300x176mm	3700992531731	8	160	
016427	Magnetic Privacy Filter 14" (16:09) Dim: 316x184mm	3700992531748	8	160	
016433	Magnetic Privacy Filter 15.6" (16:09) Dim: 351x204mm	3700992532028	8	160	
016434	Magnetic Privacy Filter 14.1" (16:10) Dim: 309x198mm	3700992532295	8	160	

INSTRUCTION FOR USE








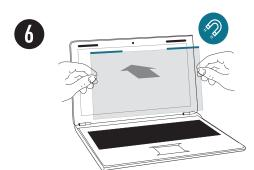
Clean your computer screen

Remove the privacy filter and the 2 magnetic strips*.

Separate the 2 magnetic strips and remove the protective film.





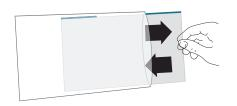


Stick the 2 strips on the laptop as shown in the image.

Press the metal strips to sticks on the laptop.

Apply the magnetic privacy filter on the laptop.





REMOVABLE SOLUTION:

You can use at any moment your device without the privacy screen by putting it back into the transparent sleeve.

Do not exert excessive force or use an abrasive cloth when cleaning the surface of the privacy screen. Do not bend the privacy screen.

